

## Thursday, December 15, 2016

## FX Themes/Strategy/Trading Ideas - 3 for 2017

- In the wake of the FOMC (and Yellen), expect global policy dichotomy to be brought into sharp relief with the DXY now having popped above the 102.00 handle and the 10y UST yield surging above 2.50%. The latter metric (and the yield differential argument) is expected to invariably favor the USD for now, especially against the JPY.
- With the raised dot plots (now 3 rate hikes penciled in compared to 2 previously) and economic forecasts for 2017 being interpreted as a vote of confidence in structural growth/inflation prospects, the 5y UST underperformed overnight even as the curve lifted higher indicating perhaps that dollar resilience may attempt to persist into the year-end as market participants position for January.
- On the risk appetite front, the FXSI (FX Sentiment Index) slipped further within Risk-On territory on Wednesday although the negative reaction by global equities to higher US interest rates may only exacerbate USD strength, especially against EM/Asia.

#### **Asian FX**

- Expect the greenback to once again put the hurt on the Asian currencies in the after math of the more hawkish than expected FOMC outcome. In this environment, expect the ACI (Asian Currency Index) to continue to reach towards and float above the year-to-date high. Immediate and relatively more vulnerable units are expected to be the KRW (on the coattails of the JPY) and the SGD (give the perceived latitude for NEER downside). Elsewhere, the BOK held its benchmark rate at 1.25% as expected.
- SGD NEER: Post-FOMC, the SGD NEER is significantly lower at around -0.78% below its perceived parity, compared to around -0.10% early Wednesday. Apart from 'relative' CNY stability, expect downside pressure on the NEER to also stem primarily from USD outperformance in the near term.
- Meanwhile, NEER-implied USD-SGD thresholds are also appreciably higher on the day, with parity this morning sitting at around 1.4320, compared to around 1.4220 a day ago. Coupled with risks that the NEER may drift further south towards -1.00% (1.4465), USD-SGD remains bullish intra-day after clearing the previous high of 1.4365.

Corporate FX & Structured Products Tel: 6349-1888 / 1881 Fixed Income & Structured Products Tel: 6349-1810

Investments & Structured Product Tel: 6349-1886

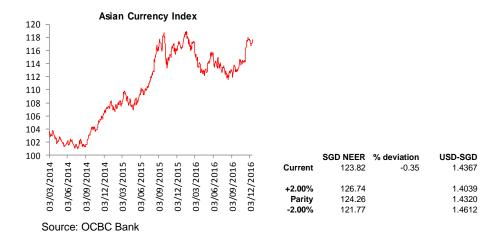
Interest Rate Derivatives Tel: 6349-1899

Treasury Research & Strategy
Tel: 6530-4887

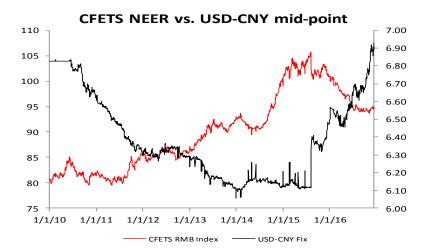
#### **Emmanuel Ng**

+65 6530 4073 ngcyemmanuel@ocbc.com





• CFETS RMB Index: The PBOC stuck to its guns despite the latest USD volatility and set the USD-CNY mid-point within the confines of its historical parameters. The USD-CNY mid-point rose to 6.9289 this morning from 6.9028 yesterday. This perceived preference to retain relative stability in the USD-CNY mid-point saw the CFETS RMB Index rising appreciably to 94.94 from 94.42 on Wednesday.



Source: OCBC Bank, Bloomberg

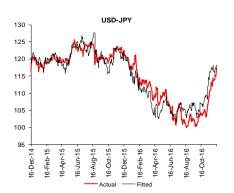
G7



Source: OCBC Bank

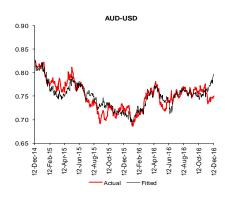
• EUR-USD Short-term implied valuations have collapsed post-FOMC with the EUR-USD looking slightly rich despite testing briefly below 1.0500 this morning. We put an interim floor towards 1.0400 in the current environment, with ECB officials still making references to the negative inflation gap in the EZ and highlighting scope for political uncertainty in 2017.





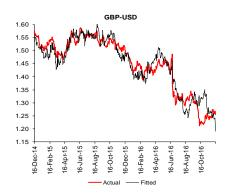
• USD-JPY As hazarded previously, the USD-JPY has firmed to more comfortable levels within its implied confidence intervals after the FOMC. Going ahead, implied valuations continue to point north in the near term and the pair remains our poster boy to express Fed-driven USD strength. In the near term, 118.65 may present itself as the nearest notable ceiling.

Source: OCBC Bank



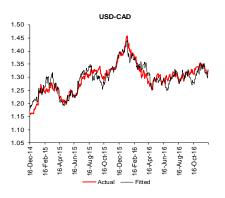
• AUD-USD Supportive November Aussie labor market numbers early Thursday are aiding the AUD at the margins after the pair's reaction lower overnight. In the interim, the AUD-USD continues to remain detached from its (higher) short-term implied valuations due to the downdraft from the FOMC. The pair may remain somewhat conflicted and rangy to top heavy price action is expected in the near term within 0.7350-0.7500.

Source: OCBC Bank



GBP-USD Already weighed by disappointing
October labor market numbers, the GBP-USD was
pummeled below 1.2600 after the FOMC on
Thursday. Not surprisingly, short-term implied
valuations have ratcheted lower, imparting implicit
downside pressure on the GBP-USD. Expect initial
supports at the 1.2500 level as well as the 55-day
MA (1.2448) if the broad dollar attempts another leg
higher.

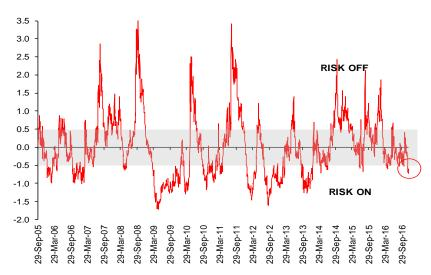
Source: OCBC Bank



• **USD-CAD** The CAD also felt the heat from a stronger USD post-FOMC with slipping crude an added negative. Nevertheless, the pair's move higher is perceived to be in tandem with short-term implied valuations. Expect a supported tone in the interim with 1.3200 expected to offer support while the 55-day MA (1.3322) may continue to be threatened intra-day.



## **FX Sentiment Index**



Source: OCBC Bank

<u>1</u>	INI CC	<u>orreia</u>	<u>tion</u>	<u> watri</u>	<u>X</u>
PΧ	MSELCA	CRY	JPY	CL1	
140	0.404	0.407	0.000	0.405	^

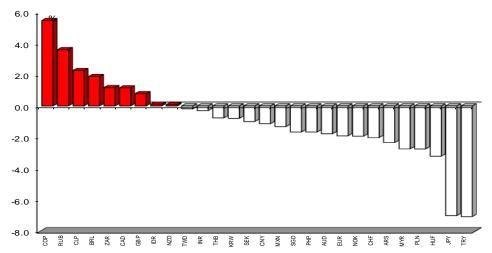
Security	DXY	USGG10	CNY	SPX	MSELCA	CRY	JPY	CL1	VIX	ITRXEX	CNH	EUR
DXY	1.000	0.398	0.833	0.313	0.464	0.137	0.396	0.105	-0.244	0.057	0.869	-0.974
CHF	0.929	0.521	0.780	0.336	0.531	0.282	0.533	0.239	-0.338	-0.006	0.773	-0.865
SGD	0.869	0.246	0.907	0.490	0.443	0.090	0.372	0.075	-0.499	-0.079	1.000	-0.835
JPY	0.863	0.660	0.794	0.625	0.779	0.554	0.755	0.516	-0.471	-0.334	0.785	-0.780
CNY	0.833	0.380	1.000	0.488	0.537	0.270	0.480	0.176	-0.464	-0.105	0.907	-0.762
CNH	0.711	0.610	0.764	0.553	0.603	0.545	0.662	0.461	-0.570	-0.239	0.685	-0.608
USGG10	0.572	0.654	0.676	0.432	0.706	0.638	0.796	0.542	-0.354	-0.228	0.493	-0.416
TWD	0.498	0.701	0.549	0.464	0.748	0.556	0.820	0.506	-0.230	-0.362	0.406	-0.347
CAD	0.469	0.101	0.514	-0.312	0.142	0.031	0.221	-0.032	0.263	0.476	0.320	-0.364
IDR	0.404	-0.133	0.569	-0.485	-0.073	-0.178	-0.028	-0.297	0.246	0.663	0.371	-0.310
MYR	0.398	1.000	0.380	0.686	0.780	0.831	0.894	0.842	-0.367	-0.682	0.246	-0.298
KRW	0.396	0.894	0.480	0.771	0.896	0.892	1.000	0.869	-0.481	-0.724	0.372	-0.246
PHP	0.225	0.686	0.467	0.926	0.738	0.665	0.751	0.689	-0.584	-0.872	0.413	-0.138
THB	0.186	-0.248	0.149	-0.470	-0.578	-0.348	-0.360	-0.383	-0.090	0.590	0.149	-0.227
CCN12M	0.122	-0.701	-0.022	-0.804	-0.677	-0.863	-0.739	-0.901	0.393	0.928	0.025	-0.175
INR	-0.166	-0.003	-0.183	-0.360	-0.466	-0.051	-0.149	-0.068	-0.108	0.304	-0.253	0.167
GBP	-0.366	0.587	-0.165	0.463	0.447	0.801	0.660	0.829	-0.168	-0.705	-0.316	0.447
NZD	-0.476	0.357	-0.299	0.581	0.436	0.576	0.466	0.645	-0.094	-0.757	-0.316	0.482
AUD	-0.635	-0.280	-0.381	0.037	-0.079	-0.083	-0.124	-0.012	0.242	-0.250	-0.407	0.627
EUR	-0.974	-0.298	-0.762	-0.241	-0.332	0.011	-0.246	0.001	0.189	-0.117	-0.835	1.000

Source: Bloomberg


	S2	S1	Current	R1	R2
EUR-USD	1.0486	1.0500	1.0517	1.0600	1.0751
GBP-USD	1.2408	1.2500	1.2547	1.2600	1.2761
AUD-USD	0.7339	0.7400	0.7424	0.7500	0.7523
NZD-USD	0.7061	0.7100	0.7103	0.7139	0.7200
USD-CAD	1.3087	1.3200	1.3293	1.3300	1.3333
USD-JPY	117.00	117.18	117.38	117.86	118.00
USD-SGD	1.4300	1.4367	1.4368	1.4400	1.4436
EUR-SGD	1.5023	1.5100	1.5111	1.5199	1.5200
JPY-SGD	1.2200	1.2233	1.2240	1.2300	1.2864
GBP-SGD	1.7586	1.8000	1.8028	1.8100	1.8152
AUD-SGD	1.0589	1.0600	1.0667	1.0700	1.0729
Gold	1100.00	1134.60	1136.40	1137.59	1200.00
Silver	16.26	17.10	17.15	17.20	17.24
Crude	49.09	50.80	50.89	50.90	54.20







Source: Bloomberg



Source: OCBC Bank

#### **Asia FX Heat Map** USD JPY CNY SGD MYR KRW TWD THB PHP INR IDR USD JPY CNY SGD MYR KRW TWD THB PHP INR IDR



# **FX Trade Ideas**

Inception		B/S	Currency	Spot	Target S	top/Trailing stop	Rationale		
	TACTICAL								
1	21-Nov-16		В	USD-JPY	114.54	118.50	112.55	New lease of life for USD from higher UST yields	
	STRUCTURA	<b>NL</b>							
2	25-Oct-16		В	USD-SGD	1.3919	1.4630	1.3560	Bullish dollr prospects, negative space for SGD NEER	
3	22-Nov-16		В	USD-JPY	110.81	123.40	104.50	Potential for a more activist Fed, static BOJ	
4	28-Nov-16		s	EUR-USD	1.0641	0.9855	1.1035	USD in ascendance, poiltical risk premium in EZ	
	RECENTLY (	CLOSED							
	Inception	Close	B/S	Currency	Spot		Close	Rationale	P/L (%
1	18-Nov-18	28-Nov-16	В	USD-JPY	110.19		111.95	Firmer USD post-Yellen	+1.5
2	07-Mar-16	28-Nov-16	В	AUD-USD	0.7412		0.7483	Potential risk appetite, abating global growth concerns, static Fed expectations	+2.0
3	26-Oct-16	30-Nov-16	В	USD-CAD	1.3356		1.3431	Softening crude, dovish BOC, potential USD strength	+0.59
4	21-Nov-16	05-Dec-16	s	EUR-USD	1.0605		1.0730	USD, resilience, policy dichotomy, potential EZ political tensions	-1.07
5	18-Nov-18	08-Dec-16	s	AUD-USD	0.7397		0.7505	Potential negative side effects from new US administration	-1.44
6	14-Nov-16	13-Dec-16	В	USD-SGD	1.4172		1.4236	USD strength and EM jitters post-US elections	+0.4
								Jan-Oct 2016 Return	+3.9



This publication is solely for information purposes only and may not be published, circulated, reproduced or distributed in whole or in part to any other person without our prior written consent. This publication should not be construed as an offer or solicitation for the subscription, purchase or sale of the securities/instruments mentioned herein. Any forecast on the economy, stock market, bond market and economic trends of the markets provided is not necessarily indicative of the future or likely performance of the securities/instruments. Whilst the information contained herein has been compiled from sources believed to be reliable and we have taken all reasonable care to ensure that the information contained in this publication is not untrue or misleading at the time of publication, we cannot guarantee and we make no representation as to its accuracy or completeness, and you should not act on it without first independently verifying its contents. The securities/instruments mentioned in this publication may not be suitable for investment by all investors. Any opinion or estimate contained in this report is subject to change without notice. We have not given any consideration to and we have not made any investigation of the investment objectives, financial situation or particular needs of the recipient or any class of persons, and accordingly, no warranty whatsoever is given and no liability whatsoever is accepted for any loss arising whether directly or indirectly as a result of the recipient or any class of persons acting on such information or opinion or estimate. This publication may cover a wide range of topics and is not intended to be a comprehensive study or to provide any recommendation or advice on personal investing or financial planning. Accordingly, they should not be relied on or treated as a substitute for specific advice concerning individual situations. Please seek advice from a financial adviser regarding the suitability of any investment product taking into account your specific investment objectives, financial situation or particular needs before you make a commitment to purchase the investment product. OCBC and/or its related and affiliated corporations may at any time make markets in the securities/instruments mentioned in this publication and together with their respective directors and officers, may have or take positions in the securities/instruments mentioned in this publication and may be engaged in purchasing or selling the same for themselves or their clients, and may also perform or seek to perform broking and other investment or securities-related services for the corporations whose securities are mentioned in this publication as well as other parties generally.

Co.Reg.no.:193200032W